HOME PORT OF GLOBAL MAJORS

EBesiktasShipyard







- One of the most active ship repair yards in Europe
- Large area for hatch cover repairs
- High customer satisfaction
- High repeat customer rate
- 150 ship-repair projects

SHIPREPAIR



SHIPBUILDING


- Specialized in commercial and offshore vessels up to intermediate size
- Experienced shipbuilding organization from design to delivery
- \cdot Capacity to deliver 8 ships per annum

Damia Desgagnes built in 2017 for Canadian owners Groupe Desgagnés, Polar Class 15000 wt Bitumen Tanker, LNG type Main Engine, Gens and Boilers



DETAILED DESIGN / MODELING

- Minimize building time / manhour
- Minimized reworks
- Better quality due to high level work-shop productions
- Optimizing the design according to the Client's expectations
- Lightweight control throughout the design process













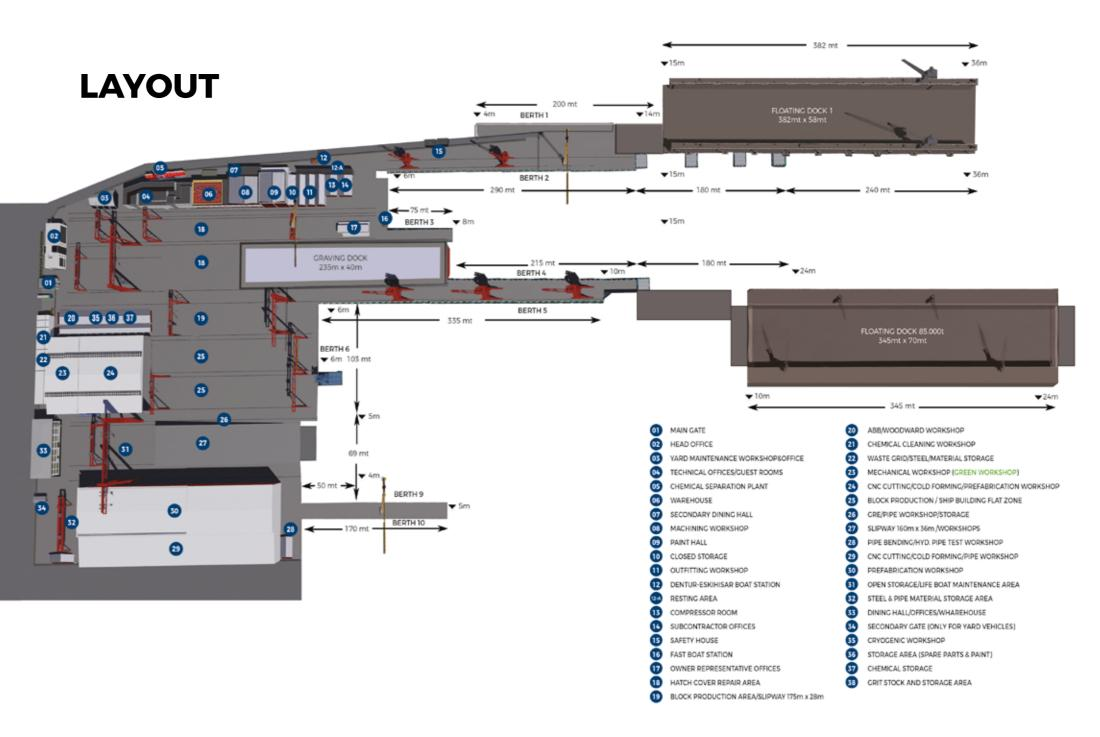
LOCATION

- \cdot Conveniently located in the entrance of Izmit Bay
- \cdot 30 nautical miles distance from Bosporus straits
- \cdot Suitable location in the industrial hub close to major ports, airports and Istanbul City
- \cdot New Bridge on Izmit Bay connecting two sides









FACILITIES

- · 212.000 sqm total area
- 57.000 sqm closed area
- 2.800 m. Wet Berth up to 36 m. depth
- One panamax size graving dock, and two floating docks with the sizes: 382 x 58m ; 345 x 70m
- In-house Mechanical Workshops
- 180x36 m. Slipway with 400 mt. Gantry Crane
- 100 mt Floating Crane
- 100 mt Mobile Jib Crane






2.800 m WET BERTHS WITH CRANES UP TO 200 TONS

CRANES		
REPAIR AREA	NEW BUILDING AREA	BERTHS
Berth 1	Slipway 1	Berth 1
1 x 35 mt Jib Crane	2 x 150 mt Gantry Crane	150 m × 4-8 m
2 x 16 mt Jib Crane Berth	2 x 35 mt Gantry Crane	Berth 2
1 × 45 mt Jib Crane	Slipway 2	450 m x 8-20 m
1 x 16 mt Jib Crane	2 x 200 mt Gantry Crane	Berth 3
1 x 10 mt Tower Crane	2 x 20 mt Gantry Crane	75 m x 6-8 m
Graving Dock	Flat Zone 1	Berth 4
2 x 100 mt Gantry Crane	2 x 35 mt Gantry Crane	390 m x 8-20 m
1 x 35 mt Jib Crane	2 x 35 mt Gantry Crane	Berth 5
1 x 10 mt Tower Crane	Flat Zone 2	340 m x 6-9 m
Floating Dock 1	2 x 35 mt Gantry Crane	Berth 9
2× 45 mt Jib Crane	2 x 35 mt Gantry Crane	150 m x 3-6 m
Floating Dock 2	1 × 100 mt Mobile Jib Crane	Berth 10
2 x 15 mt Jib Crane	New Building Pier	150 m x 3-6 m
Hatch Cover Repair Area	1 x 10 mt Tower Crane	Dock 2 Side
2 x 35 mt Gantry Crane		285 m x 8-24 m
2 x 35 mt Jib Crane		Dock 3 Side
1 x 10 mt Tower Crane		382 m x 15-36 m
Floating Crane		
100 mt / 25 mt Floating		








STEEL PRODUCTION

- 23.000 sqm closed Steel Production
- 100 tons a day Steel Cutting Capacity
- Up to 14 tons Steel Renewal per day per ship in Shiprepairs








BLASTING & PAINTING

- Closed blasting and painting halls with controlled climate
- Air supply system capacity up to 80 nozzles
- Hydroblasting capability up to 2.500 bars
- Metallizing capability







MECHANICAL WORKS


- In-house workshop for all mechanical and electrical works
- Engine Workshop
- Valve Workshop
- Outfitting Workshop
- Electrical Workshop
- Authorized Workshops
- Cryogenic Workshops
















SAFETY & QUALITY ASSURANCE

- Continuous improvement
 on safety awareness
- Internal training activities in accordance with the industry requirements



GUEST HOUSE SERVICES











GLOBAL REFERENCES









Cumhuriyet Mh. Hakkı Kan Cd. No. 52 Altınova 77700 Yalova, Türkiye P: +90 226 461 51 51 F: +90 226 461 51 66 marketing@besiktasshipyard.com

www.besiktasshipyard.com

